

FY24 Annual Results Announcement

PERFORMANCE DELIVERED

William Yeung

Co-Owner, Executive Vice-chairman & Group CEO

Derek Yue

Co-Owner & CFO

31 October 2024



Disclaimer



These materials have been prepared by HKBN Ltd. (the "Company") solely for use at this presentation and have not been independently verified. No representations or warranties, express or implied, are made as to, and no reliance should be placed on, the fairness, accuracy, completeness or correctness of the information or opinions presented or contained in these materials.

It is not the intention to provide, and you may not rely on these materials as providing, a complete or comprehensive analysis of the financial or trading positions or prospects of the Company. None of the Company or any of their respective directors, officers, employees, agents, affiliates, advisers or representatives accepts any liability whatsoever in negligence or otherwise for any loss howsoever arising from any information or opinions presented or contained in these materials or otherwise arising in connection with these materials. The information presented or contained in these materials is subject to change without notice and its accuracy is not guaranteed.

Statements that are not historical facts, including statements about the beliefs and expectations of the Company, are forward-looking statements. These statements are based on current plans, estimates and projections, and undue reliance should not be placed on them. Forward-looking statements speak only as of the date they are made, and the Company has no obligation to update any of them publicly in light of new information or future events. Forward-looking statements involve inherent risks, uncertainties and assumptions. The Company cautions that if these risks or uncertainties ever materialize or the assumptions prove incorrect, or if a number of important factors occur or do not occur, actual results of the Company may differ materially from those expressed or implied in any forward-looking statement.

This document does not constitute, and should not be construed as constituting or forming part of, any advertisement of, or any offer or invitation to sell or issue, or any solicitation of any offer to purchase or subscribe for any shares of the Company or of any of its controlled entities or affiliates, in any jurisdiction. Neither this document, nor any part of it, shall form the basis of or may be relied upon in connection with, any contract, investment decision or commitment whatsoever, nor does it constitute a recommendation regarding the shares or securities of the Company.





Overview

William Yeung

Co-Owner, Executive Vice-chairman & Group CEO



Solid Performance





Revenue

H2YoY flat* YoY -1%*



EBITDA

H2YoY +12% YoY +6%



AFF

H2YoY +27% YoY -12%

*H2YoY revenue at -3% if including handsets. YoY revenue at -9% if including handsets. **Excluding handsets**



Full Year DPS: 31.5 HK Cents



Enterprise Solutions



Strong and Sustainable Growth





Enterprise Solutions Revenue*

> \$3,757m YoY +1%



Revenue Backlog

YoY +15%



Order Booking

YoY +9%



Enterprise Customers

98k HoH +1% vs Market 5% drop Note

Harvesting our ICT Strategy





Tailored ICT solutions

- Cybersecurity
- Next Gen Infrastructure
- Cloud
- Al











FY24 cloud business sales
YoY +22%







AEGIS COMECT











Bundle ARPU

+20%

Customers

~30k

(~1/3 of total customer)

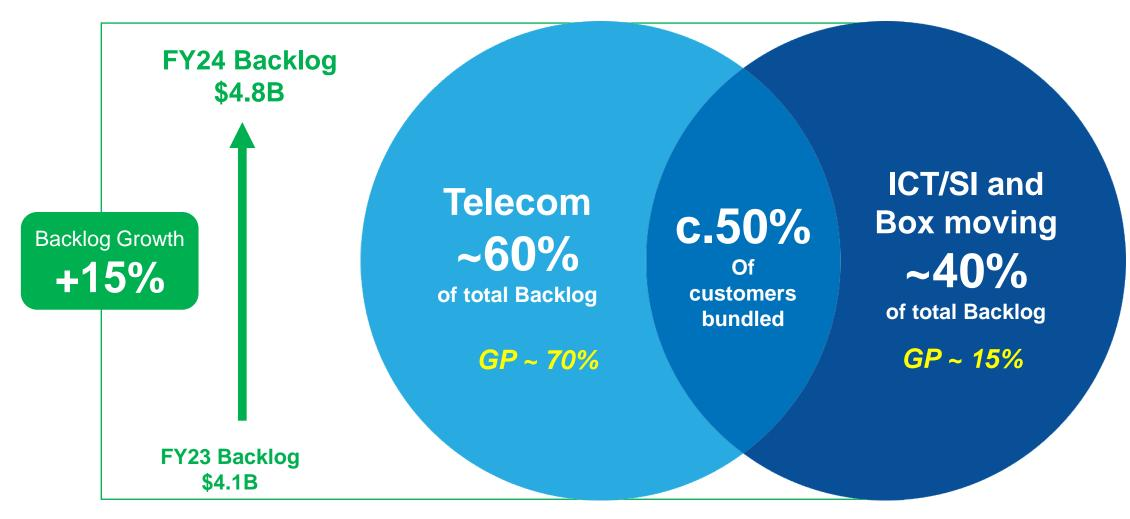
Sold **40k** hours of ITaaS token in FY24



Device as a Service Coming Soon

Backlog Profitability Significantly Improved







Residential Solutions



Solid and Sustainable Performance





Residential Solutions Revenue

\$2,344m YoY -2%



Residential ARPU

\$182 YoY +2%



Broadband Subscriptions

907k HoH +1%

Powering Profitability: Ongoing Strategy to Elevate ARPU





FY22 FY23 FY24

Increasing ARPH* with Stronger Infinite-Play



Roaming Services



ONE rate
Starting at \$168/month

- √ 5G Local
- ✓ Global Travel Data



Insurance & Medical Services



Home insurance



HKBN x Bowtie
Four-In-One Healthcare
Service Plan

New OTT Coming



More Value-added Services to Come







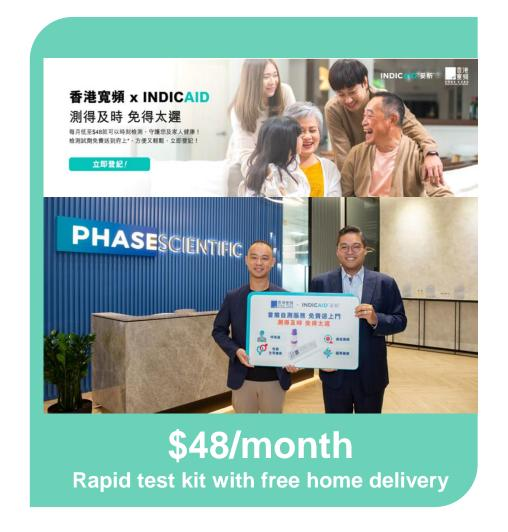
Medical tests




Monthly rate PC

New Service Bundle Partnership

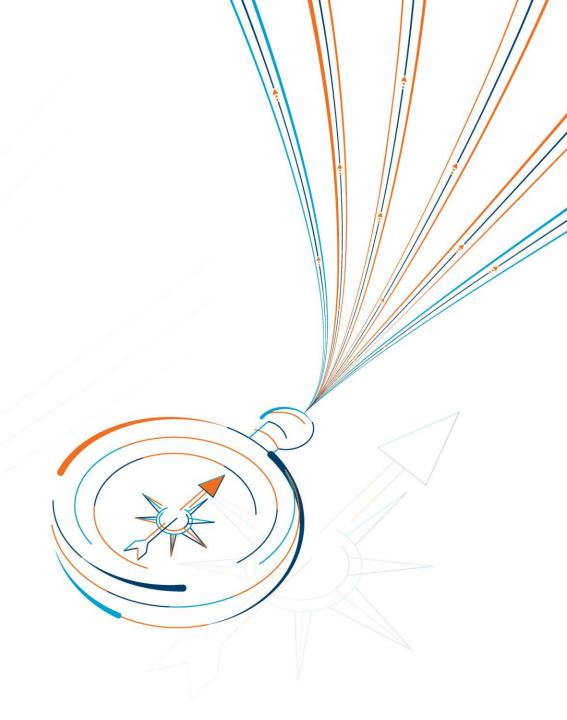








Network Enhancement



Market Leading Innovation



2005

World's first

1Gbps broadband service

2023

World's first

Dual Guarantee



2024 HK's first 25Gbps

Available now

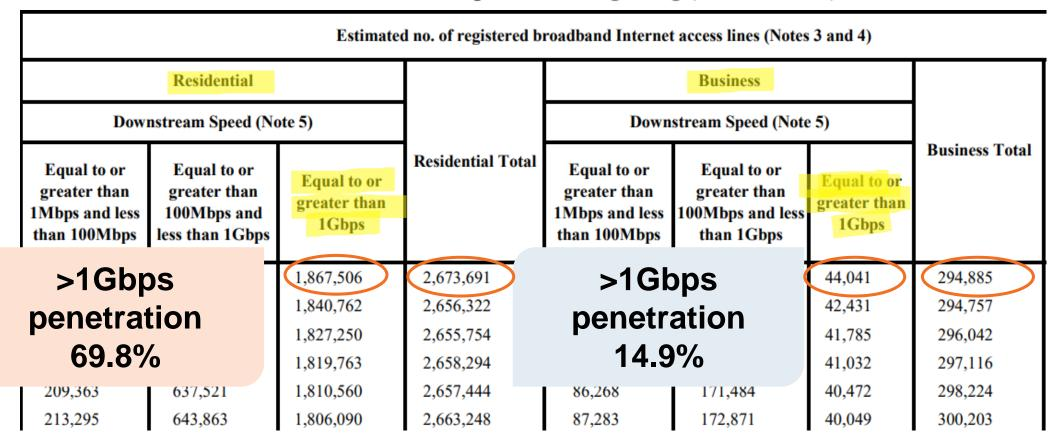


*HKBN is the first telecommunications provider in the world to offer compensation in Hong Kong dollars for the "Fibre Broadband Dual Guarantee", and the only telecommunications provider in Hong Kong to offer guaranteed speeds for designated 100M to 2.5Gbps fibre broadband services. (Update as of 25th April 2024)

Significant Market Potential in Broadband Speed Upgrade



Table 1: Statistics on Access Lines of Internet Service Subscriptions in Hong Kong (Notes 1 and 2)



^{*}Source: Table 1: Statistics on Access Lines of Internet Service Subscriptions in Hong Kong (Notes 1 and 2) (ofca.gov.hk) (Office of Communications Authority, 2024)

Rising Demand for 1Gbps+ Bandwidth



Table 1: Statistics on Access Lines of Internet Service Subscriptions in Hong Kong (Notes 1 and 2)

		Estimated	d no. of registered b	roadband Internet	t access lines (Notes	3 and 4)		
Residential Downstream Speed (Note 5)								
				Downstream Speed (Note 5)				
Equal to or greater than 1Mbps and less than 100Mbps	Equal to or greater than 100Mbps and less than 1Gbps	Equal to or greater than 1Gbps	Residential Total	Equal to or greater than 1Mbps and less than 100Mbps	Equal to or greater than 100Mbps and less than 1Gbps	Equal to or greater than 1Gbps	Business Tota	
194,527	611,658	1,867,506	2,673,691	82,756	168,088	44,041	294,885	
197,897	617,663	1,840,762	2,656,322	83,374	168,952	42,431	294,757	
203,879	624,625	1,827,250	2,655,754	84,429	169,828	41,785	296,042	
207,266	631,265	1,819,763	2,658,294	85,154	170,930	41,032	297,116	
200.272	(27.52)	1 010,560	2,657,444	07.270	171 101	1^,472	298,224	
ncrease	ed by 8°	6,090	2,663,248	ncrease	ed by 7%	,049	300,203	
210,770	051,150	1,,,6,580	2,666,181	00,121	1/7,011	رر,545	302,277	
223,563	658,162	1,765,220	2,646,945	88,923	175,270	39,055	303,248	
227,734	664,927	1,756,827	2,649,488	90,046	176,162	42,493	308,701	
231,877	673,016	1,751,579	2,656,472	90,913	176,686	42,078	309,677	
235,919	683,873	1,744,480	2,664,272	92,782	175,320	41.703	309,805	
239,415	696,161	1,734,886	2,670,462	94,333	175,338	41,088	310,759	

High-speed Offerings Market Landscape



		香港 電頻 HONG KONG BROADBAND NETWORK	НХТ	НХС	iCxble	СХНК
	1Gbps & below					
	2Gbps					
pre-sell orders 4500	2.5Gbps					
average monthly fee \$350+	10Gbps					
REVENUE SECURED	25Gbps					





Financials

Derek Yue

Co-Owner & Chief Financial Officer



Delivered Strong Financial Performance in H2



HK\$m	Full	/ear	H2	
	FY24	YoY	H2'24	YoY
Revenue	10,651	-9%	4,842	-3%
- Enterprise Solutions	4,828	0%	2,518	2%
- Enterprise Solutions related product	1,846	-5%	894	0%
- Residential Solutions	2,344	-2%	1,163	-3%
- Handset and other product	1,632	-36%	267	-36%
Profit for the year	10	>100%	9	>100%
Adjusted Net Profit	191	-2%	105	14%
EBITDA (% of rev)	2,365 (22%)	+3%	1,214 (25%)	+11%
EBITDA (% of rev) {handset excluded}	2,364 (26%)	+6%	1,219 (27%)	+12%
Adjusted Free Cash Flow	620	-19%	496	+25%

H2'24

- Overall strong performance
- EBITDA strong record of % of revenue and YoY performance
- Profit restored profitable position
- AFF grew despite highinterest rate environment

FY24

- Handset challenging global macro-environment
- ES product PRC market remained soft helped by Solutions performance
- Core business performance sustained

Gain Momentum on ES Transformation & RS Direct Sub.



Enterprise Solutions

- FTNS resilient performance with strong booking and backlog
- ICT/SI maintained strong growth momentum in both HK and PRC markets

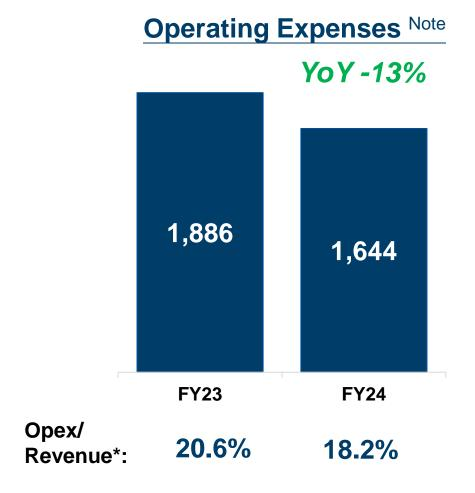
Residential Solutions

- OTT Infinite Play bundling strategy gained strong growth momentum
- Focus on direct subscriptions while deliberately decelerating the resell business

Sustainable Uplift of Productivity



Financials in HK\$m, unless otherwise stated



Digital Transformation

Operations automation and digitalisation

Optimised Delivery

Disciplined recognition of backlog to maximise resources utilisation

Focused Sales

Prioritise winning high margin ICT and connectivity projects

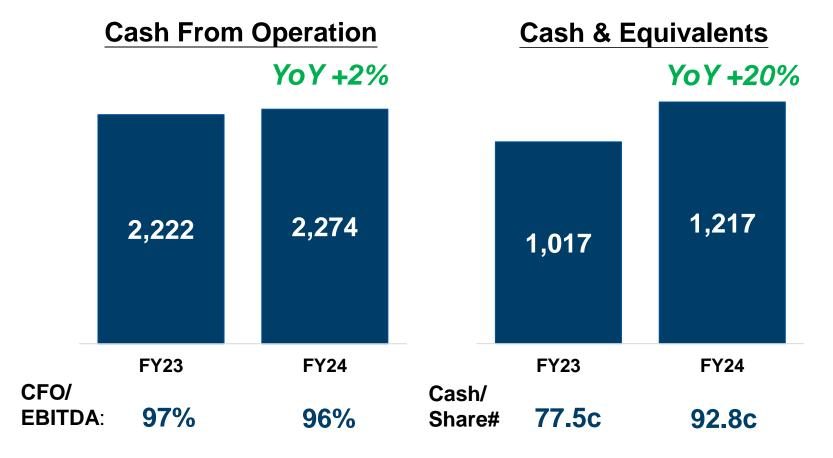
^{*} Revenue excluded Handsets



Strong Cash Creation Ongoing Commitment To Deleverage



Financials in HK\$m, unless otherwise stated



Net Leverage
Ratio^
4.93x

(FY24 H1: 5.33x
FY23: 5.12x)

Solid Performance





Cashflow

cash from operation YoY +2% cash equiv YoY +20%



Deleveraging

NLR 4.93X



EBITDA

YoY +6% excluding handsets



ESG Updates & Business Outlook

William Yeung

Co-Owner, Executive Vice-chairman & Group CEO



ESG Performance



Newly validated in Sep



Highest AAA rating for 3 consecutive years Top 14% among Telcos worldwide*



No.1 among HK Telcos for 5 consecutive years



Hang Seng Corporate
Sustainability Index
Series Member 2024-2025

AA+

^{*}As of receiving the AAA rating this year.

Sustainable Outlook



Growing demand for higher bandwidth

Recession resistant

Offers bundles at best value for money

Worry-free competition

Our Strong Leadership





Dr. Denis Yip President & Group Chief Operating Officer

Dr. Yip has 30+ years of worldwide leadership experience:

- CEO of the Hong Kong Applied Science and Technology Research Institute (ASTRI)
- Global Vice President, General Manager of the Asia Pacific Storage Division in IBM
- President of Greater China of EMC Corporation
- Global Senior Vice President of DELL
- Commissioner for Belt and Road of the Commerce and Economic Development Bureau



Sustainable Growth!



FY24 Annual Results Announcement

PERFORMANCE DELIVERED

William Yeung

Co-Owner, Executive Vice-chairman & Group CEO

Derek Yue

Co-Owner & CFO

31 October 2024

